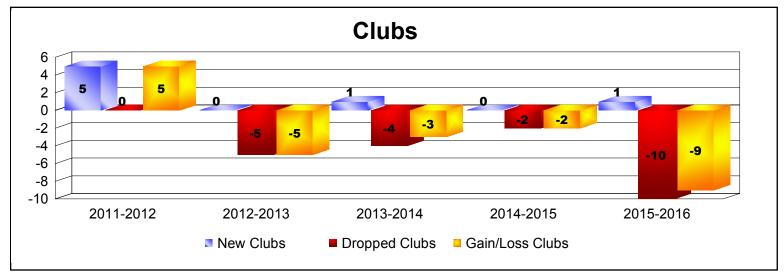
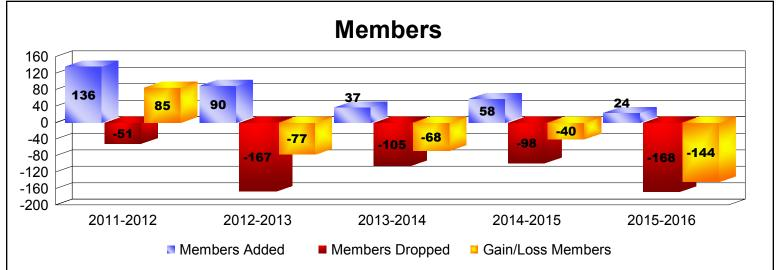
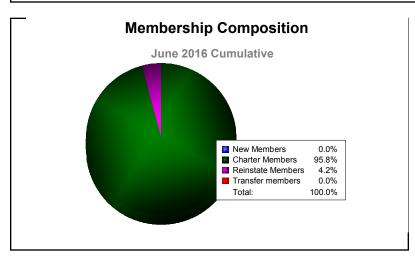

Disbanded DistrictsAs of June 2016 Cumulative

Year	New Clubs	Dropped Clubs	Gain/ Loss Clubs	New Members	Charter Members	Reinstate Members	Transfer Members	Total Member Added	Total Members Dropped	Gain/ Loss Members
2011-2012	5	0	5	15	121	0	0	136	-51	85
2012-2013	0	-5	-5	18	0	72	0	90	-167	-77
2013-2014	1	-4	-3	17	20	0	0	37	-105	-68
2014-2015	0	-2	-2	15	20	23	0	58	-98	-40
2015-2016	1	-10	-9	0	23	1	0	24	-168	-144
Average	1	-4	-3	13	37	19	0	69	-118	-49









MBR0065 Page 1 of 1 9/15/2016 10:44:50AM